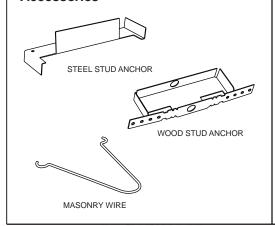


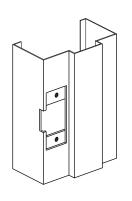
## Standard Features

- ◆ 14-Gauge Cold Rolled or Galvanized Steel
- Unequal Rabbet / 2-inch Face
   4-inch Face Heads Available
- ♦ 5/8-inch Stop Height
- ♦ Exact Fit Mitered Corners
- ♦ 7-Gauge Hinge Reinforcement with Standard / Heavy Duty Adjustment
- ♦ 4-7/8" Universal Strike Preparation
- ♦ Floor Anchor Included
- ♦ 9/32-inch Silencer Preparation
- Wall Anchors for, Masonry,
   Wood Stud and Metal Stud Walls,
   Loose or Welded In.
- ♦ 4" 13" Jamb Depth
- ♦ 20 Minute to 3 Hour Fire Label

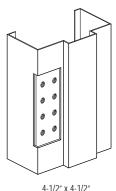
## Accessories



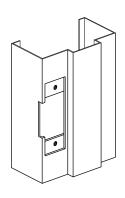
## **Typical Hardware Preparations**



2-3/4" CYLINDRICAL STRIKE

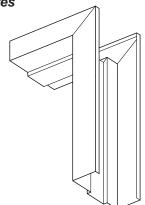


4-1/2" x 4-1/2" 1-3/4" FRAME HINGE PREP

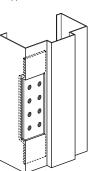


4-7/8" UNIVERSAL STRIKE

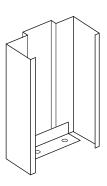
## **Features**



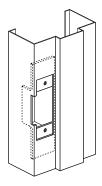
WELDED CORNERS Welded corners are tight fitting to provide a smooth seamless apperance



HINGE REINFORCEMENT 7 Gauge standard / heavy duty hinge reinforcement



FLOOR ANCHOR 18 Gauge floor anchors are standard in all masonry frames



STRIKE REINFORCEMENT
14 Gauge strike reinforcements and
mortar boxes are designed for accurate
and universal function







